

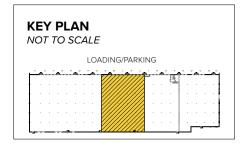
410.788.0100 | SJPI.COM

Columbia Center 9475 Gerwig Lane | Columbia, MD 21046 Suites J-N

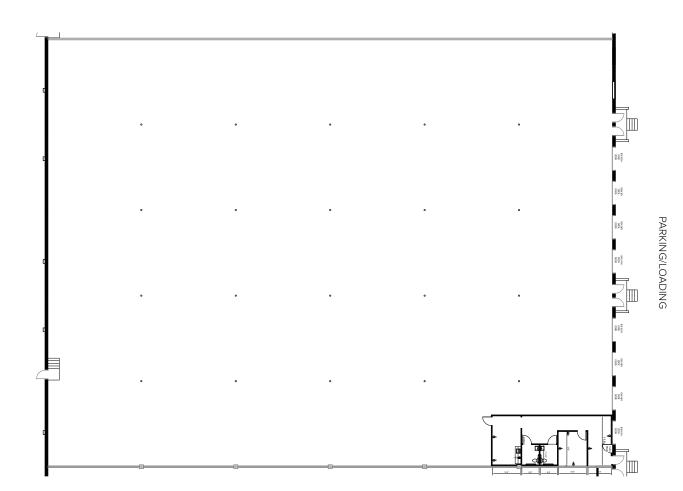


Total SF Available: 30,000 SF

1,000 sq. ft. office, 8'x8' dock doors (6), and 22' clearance



Note: This space plan is subject to existing field conditions. This drawing is proprietary and the exclusive property of St. John Properties, Inc. Any duplications, distribution, or other unauthorized use is strictly prohibited.



About Columbia Center

Columbia Center is a two-building project offering more than 220,000 square feet of warehouse space in Columbia, MD. The Howard County project is conveniently located near Interstate 95 and MD routes 29 and 32, offering rapid connections to Baltimore, Washington, D.C. and points along the mid-Atlantic corridor.

Convenient front-loading dock loading 22 ft clear heights for maximum warehouse use.



Bulk/Warehouse Space

Bulk/Warehouse Building

9520 Gerwig Lane	89,873 SF	
9475 Gerwig Lane	130,201 SF	
Bulk/Warehouse Specifications		
Suite Sizes	3,640 up to 130,201 SF	
Ceiling Height	22 ft. clear minimum	
Offices	Built to suit	
Heat	Natural Gas	
Column Span	9520 Gerwig Lane: 30' x 30' 9475 Gerwig Lane: 30' x 33'	
Exterior Walls	Brick on block	
Loading	Dock	
Zoning	NT (New Town)	
3		

Pictured left: Interior warehouse space with 22 ft. clear height; **Pictured bottom:** 9520 Gerwig Lane exterior with loading docks

Visit sjpi.com/columbiacenter to learn more





Baltimore, MD (Downtown)	17 miles
BWI Airport	12 miles
Columbia, MD (Downtown)	6 miles
Fort Meade	8 miles
MD Route 29	2.5 miles
MD Route 175	2.5 miles
MD Route 295	5 miles
Interstate 95	2 miles
Interstate 695	12 miles
US Route 1	3 miles
Washington, D.C	26 mile




Scan with your mobile device to take a virtual tour, download floor plans and more!

About St. John Properties

St. John Properties, Inc. is one of the nation's largest and most successful privately held commercial real estate firms. Founded in 1971, the verticallyintegrated company develops, owns and manages office, flex/research and development, warehouse, retail and residential space nationwide.

Connect with us @stjohnprop





This information contained in this publication has been obtained from sources believed to be reliable. St. John Properties makes no guarantee, warranty or representation about this information. Any projections, opinions, assumptions or estimates used here are for example only and do not represent the current or future performance of the property. Interested parties should conduct an independent investigation to determine whether the property suits their needs. REV 06/23

Contact Us

For additional leasing information or to schedule a tour, contact:

Bill Jautze Assistant Vice President, Leasing bjautze@sjpi.com | 410.369.1213

Corporate Headquarters: 2560 Lord Baltimore Drive | Baltimore, MD 21244

410.788.0100 | SJPI.COM

