

Caton Research Center

3916 Vero Road | Arbutus, MD 21227

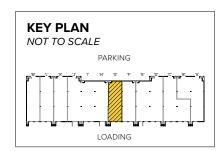
Suite G



Total SF Available:

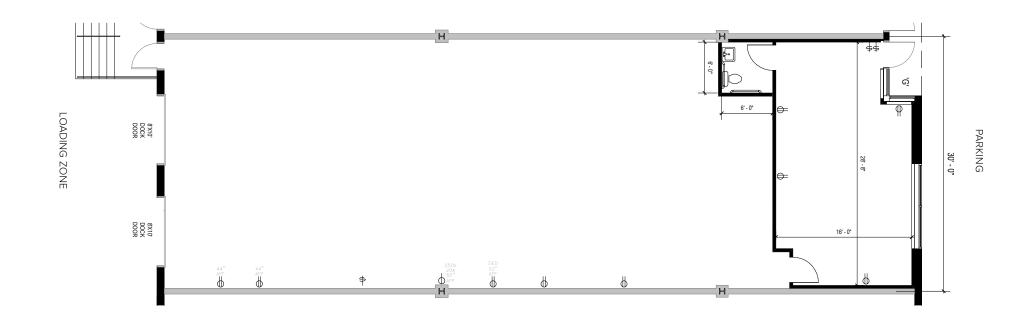
2,700 SF

456 sq. ft. of office area with 8'x10' dock doors (2)



CLICK TO VIEW VIRTUAL TOUR

Note: This space plan is subject to existing field conditions. This drawing is proprietary and the exclusive property of St. John Properties, Inc. Any duplications, distribution, or other unauthorized use is strictly prohibited.



About Caton Research Center


Caton Research Center is a 60-acre business community located off Caton Avenue at the intersection of Interstate 95 and the Baltimore Beltway (Interstate 695) in Arbutus, MD. The unified architecture of St. John Properties' 16 buildings, comprising more than 818,600 square feet of office, flex/R&D and warehouse space, provides Caton Research Center a campus-like business environment.

Tenant sizes from 1,500 square feet to 48,300 square feet of space offer businesses straight-forward, economical and high-utility space in a covenant-protected, well maintained atmosphere. Thirty-foot-wide spaces combined with 16 foot ceiling heights offer maximum flexibility. Free, generous parking is available adjacent to the buildings.



Bulk/Warehouse Space		
1615-1627 Knecht Ave.	64,056 SF	
3901-3915 Benson Ave. 3900-3924 Vero Road	192,500 SF	
Bulk/Warehouse Specifications		
Ceiling Height	22 ft. clear	

Flex/R&D Space	
1500 Caton Center Drive	42,400 SF
1510 Caton Center Drive	45,400 SF
1520 Caton Center Drive	47,400 SF
1530 Caton Center Drive	48,300 SF
1540 Caton Center Drive	44,400 SF
1550 Caton Center Drive	36,500 SF
1560 Caton Center Drive	35,400 SF
4625-4643 Benson Ave.	14,300 SF
3916 Vero Road	37,500 SF
3918 Vero Road	36,300 SF
3920 Vero Road	43,800 SF
3921 Vero Road	44,700 SF
3922 Vero Road	38,500 SF
1667 Knecht Avenue	47,200 SF
Flex/R&D Specifications	
Suite Sizes	1,500 up to 48,300 SF
Ceiling Height	16 ft. clear minimum
3920 Vero Road	20 ft. clear minimum
Offices	Built to suit
Parking	4 spaces per 1,000 SF
Heat	Gas
Roof	EPDM rubber
Exterior Walls	Brick on block
Loading	Dock or drive-in





Distances to:

Annapolis, MD (Downtown)	25 miles
Baltimore, MD (Downtown)	5 miles
BWI Airport	7 miles
Columbia, MD	15 miles
Interstate 95	1 mile
Interstate 97	5 miles
Interstate 495 (Capital Beltway)	25 miles
Interstate 695 (Baltimore Beltway)	2 miles
MD Route 295	3 miles
Washington, D.C	35 miles

Contact Us

For additional leasing information or to schedule a tour, contact:

Claire Cobert

Leasing Representative ccobert@sjpi.com | 410.369.1274

Corporate Headquarters:

2560 Lord Baltimore Drive | Baltimore, MD 21244

410.788.0100 | SJPI.COM







Scan with your mobile device to take a virtual tour, download floor plans and more!

About St. John Properties

St. John Properties, Inc. is one of the nation's largest and most successful privately held commercial real estate firms. The company owns, manages, and has developed office, flex/research and development, warehouse, retail, and residential space nationwide.

Connect with us @stjohnprop













This information contained in this publication has been obtained from sources believed to be reliable. St. John Properties makes no guarantee, warranty or representation about this information. Any projections, opinions, assumptions or estimates used here are for example only and do not represent the current or future performance of the property. Interested parties should conduct an independent investigation to determine whether the property suits their needs.